

Panera Bread Café #2461 Dillon CO

Signage Responsibility Matrix

Indicate QUANTITY in the appropriate column below for each item

Description	By Sign Vendor	By Panera GC	By Landlord/ others	N/A - none proposed or required	Description	By Sign Vendor	By Panera GC	By Landlord/ others	N/A - none proposed or required
Building Mounted Signage - Channel Letters	2				Drive-thru Clearance bar	1			
Building Mounted Logo-	3				Drive-thru Clearance bar foundation			1	
"Drive-Thru" Wall Sign	3				Drive-thru Canopy / speaker post	1			
Marque signs					Drive-thru Canopy / speaker post (future)				
Logo Wall Mural - Painted					Static Digital Preview Board	1			
Pole Sign Structure with Cabinet and Graphics					Drive-thru Preview Board foundation			1	
Monument Sign Structure, Masonry and Electrical					Static Digital menu board	1			
Monument Sign Foundation					Drive-thru Menu Board foundation			1	
Multi-Tenant Sign					Drive-thru Thank you/ Directional Signs	2			
Multi-Tenant Sign Foundation					Drive-thru Thank you/ Directional Sign foundations	2			
Panera Panels for Multi-Tenant Sign - FACES ONLY					Other (Describe fully)				
Rapid Pick-Up Signs - bollard mount					Awning Engineering				
Drive Thru Waiting Sign - bollard mount					Architectural Building Canopy				
Merge Sign -Bollard req'd - bollard mount .					Awnings	6			
Painted Wall Mural					Stencil Set	1			
ARTWORK EXCLUSIVE PROPERTY OF	ADDDOVALS				CUSTON	IED.			

676 GEORGE WASHINGTON HIGHWAY

LINCOLN, RI 02865-4255 ONE 401-334-9100 FAX 401-334-7799 WEB www.mandevillesign.com

APPROVALS **REVISIONS** DESCRIPTION DATE Engineering Sales Production All electrical signs shall comply with the National Electric Code (Article 600) and be manufactured according to Underwriters Laboratories U.L. 48 standards and labeled accordingly.

Panera

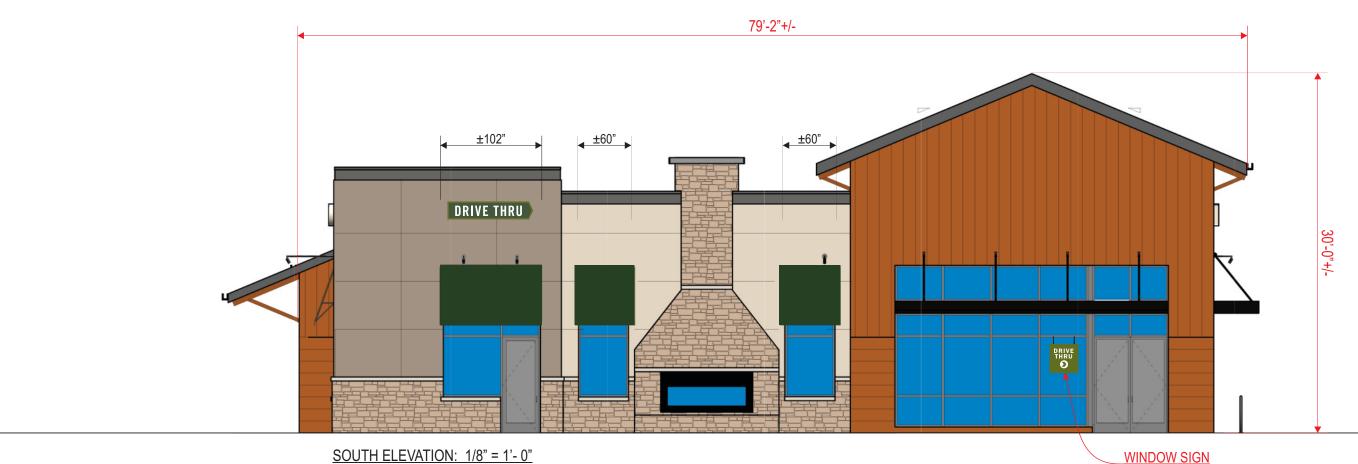
2461

WORK ORDER NUMBER(S) Wendy R. PROJECT MANAGER

WD ARTIST 01/23/19

31984

DILLON, CO

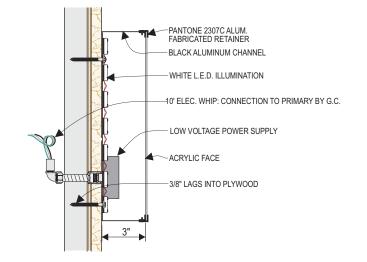


TOTAL AREA OF ALL WALL SIGNS = 10.70 SQ.FT.

DRIVE THRU SCALE: 3/8" = 1'-0" 10.70 S/F TOTAL

INTERNALLY ILLUMINATED "DRIVE THRU" WALL SIGN

- 3" DEEP ALUMINUM CHANNEL AND RETAINER PAINTED PANTONE 2307 C
- WHITE ACRYLIC FACE WITH FIRST SURFACE DIGITAL PRINT - PANTONE 2307C C BORDER & CIRCLE BEHIND ARROW
- PANTONE 2410 C GREEN BACKGROUND BEHIND RAPID PICK UP
- WHITE DRIVE THRU COPY AND ARROW
- SLOAN 6500K PRISM WHITE LED ILLUMINATION



DRIVE THRU CABINET SIGN SECTION: N.T.S.

PANERA SLATE PANTONE 7540 C C67 M54 Y46 K40 R75 G79 B84 HEX #4B4F54

SUN DAPPLE PANTONE 7403 C C5 M15 Y55 K0 R238 G212 B132 HEX #EED484

SEE: 31984.11

PANERA GREEN PANTONE 2307 C C32 M2 Y100 K61 R104 G111 B18 HEX #686F12

31984.2

PANTONE 2410 C

CUSTOMER 2461 STORE NUMBER DILLON, CO PROJECT MANAGER Carla M. WD 01/23/19
ARTIST DATE

676 GEORGE WASHINGTON HIGHWAY LINCOLN, RI 02865-4255

www.mandevillesign.com

APPROVALS
Signatures Required Before Release to Production

REVISIONS DESCRIPTION

JM updated to stacked layout 2 WD omit "bread", add d/t cabinet

4 WD update to new logo standards

7 GC updated to current standards 8 GC wall sign layout

10 GC UPDATED ELEVATIONS

All electrical signs shall comply with the National Electric Code (Article 600) and be manufactured

according to Underwriters Laboratories U.L. 48

standards and labeled accordingly.

31984

Panera

BREAD

3 WD omit d/t cabinet

5 WD adjust signs / sizes

6 JR update colors

9 G¢ updated logo

401-334-9100

Engineering

Estimating

Production

PDF NAME

Quality Control

Sales

401-334-7799

DATE

DATE

DATE 02/12/19

04/15/19

04/19/19

08/27/19

09/03/19

09/11/19 04/13/22

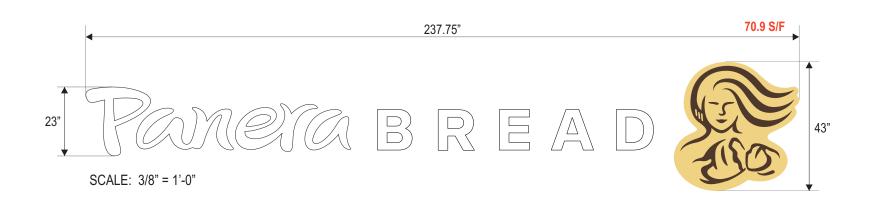
04/19/22

06/16/22

08/04/22



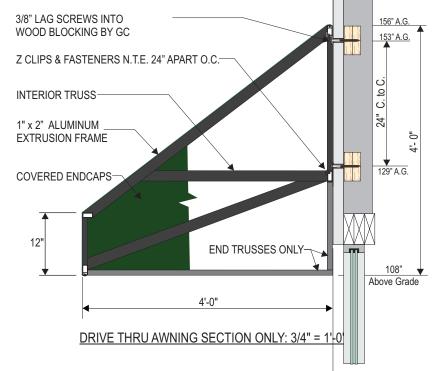
WEST ELEVATION: 1/8" = 1'- 0"



INTERNALLY ILLUMINATED FRONT LIT/HALO LIT CHANNEL LETTERS: "PANERA BREAD" LETTERS

- 2447 WHITE FACES WITH 3" DEEP CHANNELS PAINTED PANTONE 7540 C SLATE
- CLEAR LEXAN BACKS
- 6500K SLOAN PRISM WHITE LED LIGHTING (PANERA BREAD) 5000K SLOAN PRISM (MOTHER BREAD)
- TRIMLESS DESIGN
- MB LOGO WITH PANTONE 7403 CP -INTERNALLY LIT/HALO LIT TRANSLUCENT BACKGROUND WITH TRANSLUCENT PANTONE 476 CP DETAILS
- 3" DEEP CHANNEL PAINTED TO MATCH PANTONE 7540 C SLATE
- ALL GRAPHICS TO BE PINNED OFF WALL 1"
- REMOTE POWER SUPPLIES

TOTAL AREA OF ALL WALL SIGNS = 70.9 SQ.FT.





676 GEORGE WASHINGTON HIGHWAY LINCOLN, RI 02865-4255

401-334-9100 401-334-7799

www.mandevillesign.com

APPROVALS Signatures Required Before Release to Production Engineering Sales Estimating DATE Production DATE

PDF NAME

Quality Control

REVISIONS					
NO	. BY	DESCRIPTION	DATE		
1	JM	updated to stacked layout	02/12/19		
2	WE	omit "bread", add d/t cabinet	04/15/19		
3	WE	update to new logo standards	08/27/19		
4	WE	omit signs	09/03/19		
5	JR	update colors	09/11/19		
6	GC	updated to current standards	04/13/22		
7	GC	removed awning graphics	06/27/22		
8	GC	adjusted wall signs	07/01/22		
9	GC	UPDATED ELEVATIONS	08/04/22		
10					

All electrical signs shall comply with the National Electric Code (Article 600) and be manufactured according to Underwriters Laboratories U.L. 48 standards and labeled accordingly.

31984-1



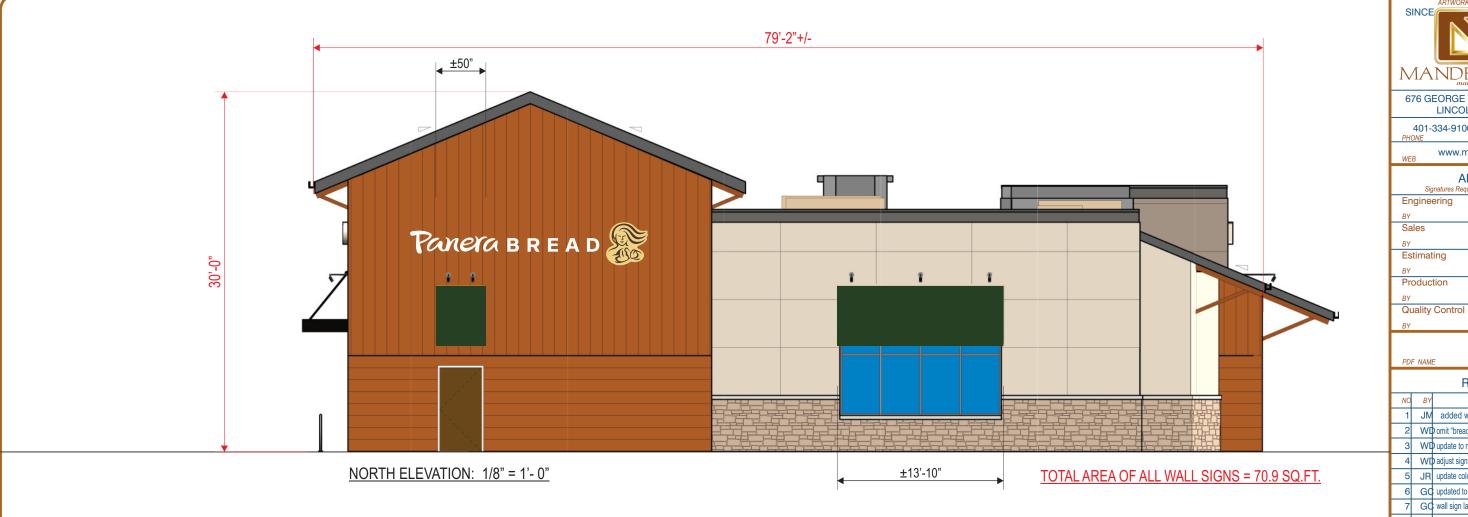
STORE NUMBER

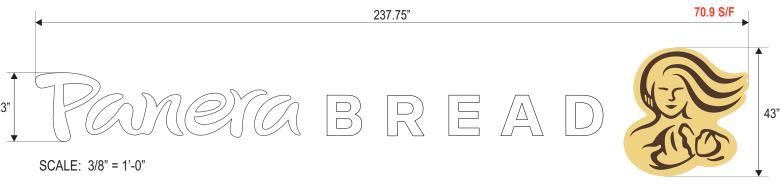
DILLON, CO

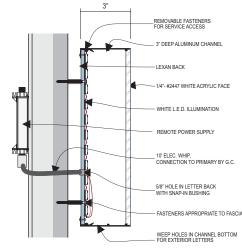
2461

PROJECT MANAGER Carla M.









INTERNALLY ILLUMINATED FRONT LIT/HALO LIT CHANNEL LETTERS: "PANERA BREAD" LETTERS

- 2447 WHITE FACES WITH 3" DEEP CHANNELS PAINTED PANTONE 7540 C SLATE
- CLEAR LEXAN BACKS
- 6500K SLOAN PRISM WHITE LED LIGHTING (PANERA BREAD)
- 5000K SLOAN PRISM (MOTHER BREAD)
- TRIMLESS DESIGN
- MB LOGO WITH PANTONE 7403 CP -INTERNALLY LIT/HALO LIT TRANSLUCENT BACKGROUND

WITH TRANSLUCENT PANTONE 476 CP DETAILS

- 3" DEEP CHANNEL PAINTED TO MATCH PANTONE 7540 C SLATE
- ALL GRAPHICS TO BE PINNED OFF WALL 1"
- REMOTE POWER SUPPLIES



PANTONE 7403 C C5 M15 Y55 K0 R238 G212 B132 HEX #EED484

PANERA GREEN PANTONE 2307 C C32 M2 Y100 K61 R104 G111 B18 HEX #686F12 PANTONE 2410 C

PROJECT MANAGER Carla M. WD 01/23/19

676 GEORGE WASHINGTON HIGHWAY LINCOLN, RI 02865-4255

> www.mandevillesign.com APPROVALS

> > **REVISIONS** DESCRIPTION

JM added windows and awning 2 WD omit "bread", add d/t cabinet

3 WD update to new logo standards

6 GC updated to current standards

9 GC removed awning graphics

All electrical signs shall comply with the National Electric Code (Article 600) and be manufactured according to Underwriters Laboratories U.L. 48

standards and labeled accordingly.

31984-1

Panera

2461

DILLON, CO

10 GC UPDATED ELEVATIONS

4 WD adjust signs / sizes

5 JR update colors

7 GC wall sign layout

8 G¢ updated logo

DATE

DATE

02/12/19

04/15/19

08/27/19

09/03/19

09/11/19

04/13/22

04/19/22

06/16/22

06/27/22

08/04/22


401-334-9100

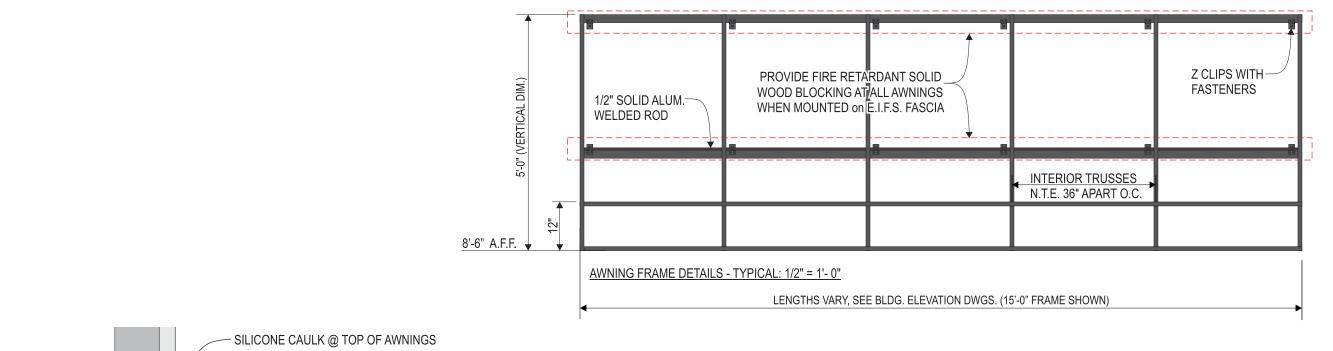
31984.4

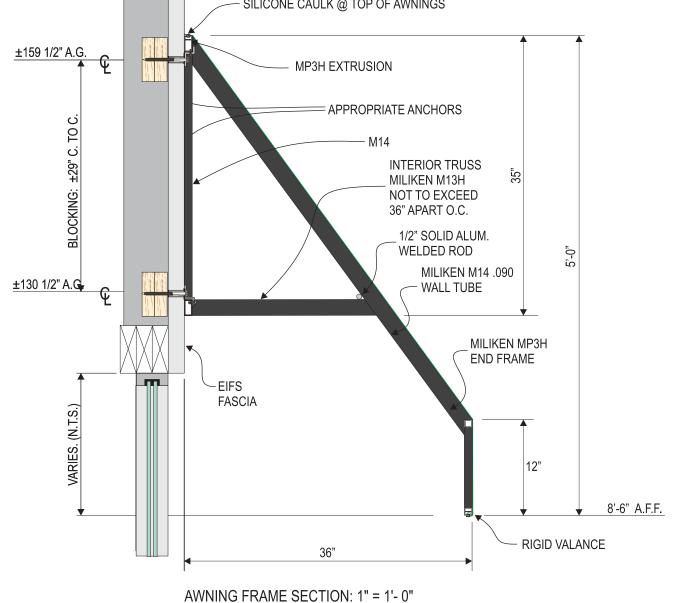
TYPICAL CHANNEL LETTER: N.T.S.

SUN DAPPLE

STORE NUMBER







ALUMINUM FRAMED STOREFRONT AWNINGS:

- 1" x 2" x .125 TUBE ALUMINUM EXTRUSION WELDED FRAME
- FRAME POWDER BM "Cheating Heart"
- TRUSS SPACING N.T.E. 36" APART O.C.
- WEATHER TYTE WTY15PLS COVERS
- OPEN SOFFIT, OPEN ENDS
- PVC TRIM STAPLE COVER TO MATCH FRAMES
- MOUNTED USING Z-CLIPS & APPROPRIATE ANCHORS
- G.C. TO PROVIDE BLOCKING IF NEEDED

FABRIC COVERS HAVE FIRE RATING NFPA 701.

AWNING ENGINEERING IS AT THE **DISCRETION OF THE BUILDING INSPECTOR.**



676 GEORGE WASHINGTON HIGHWAY LINCOLN, RI 02865-4255

401-334-9100 401-334-7799

www.mandevillesign.com

APPROVALS
Signatures Required Before Release to Production

DATE

DATE

Engineering

Estimating

Production

DATE

Quality Control

PDF NAME

10

Sales

REVISIONS DESCRIPTION

04/13/22 GC updated to current standards 2 GC removed awning graphics 06/27/22

All electrical signs shall comply with the National Electric Code (Article 600) and be manufactured according to Underwriters Laboratories U.L. 48 standards and labeled accordingly.

31984-1



CUSTOMER

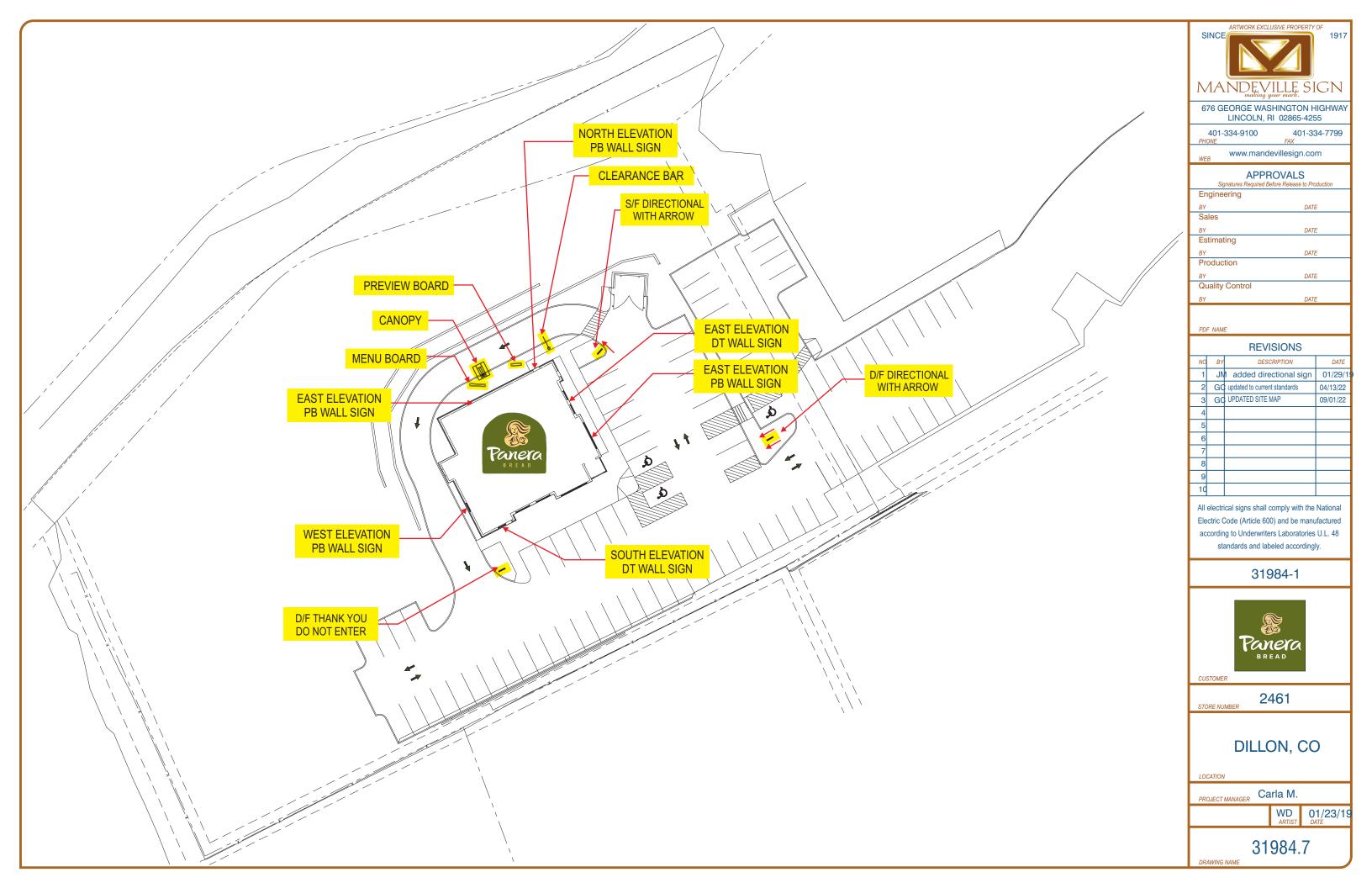
STORE NUMBER

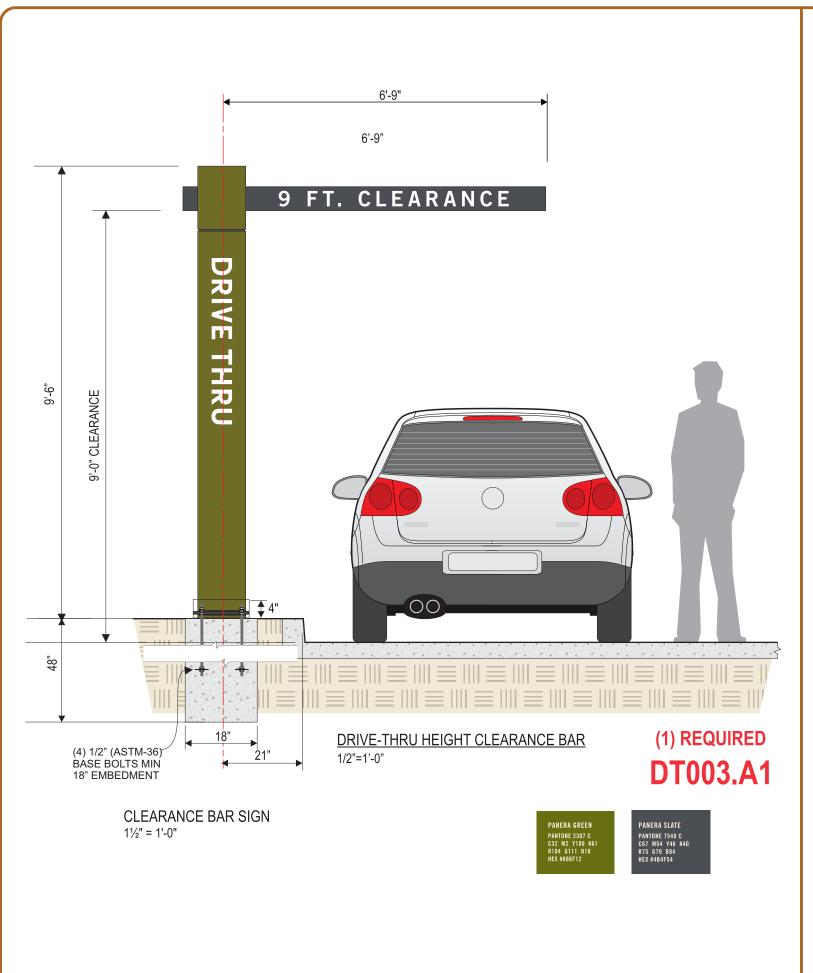
2461

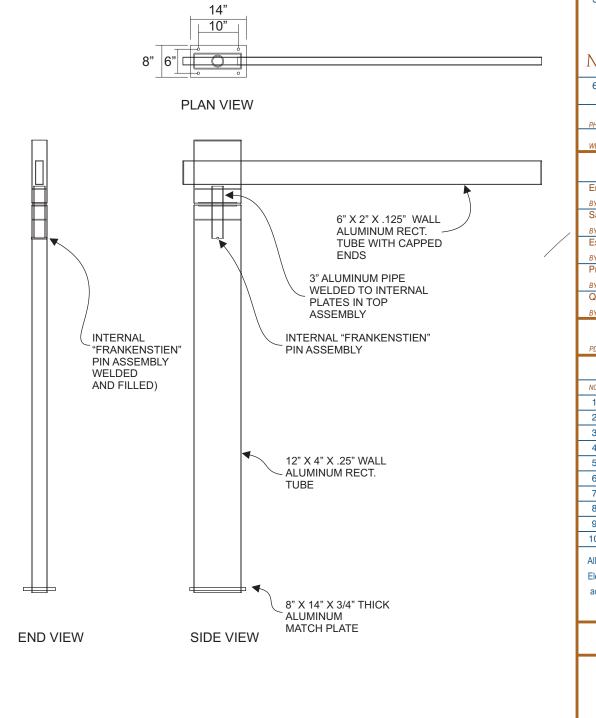
DILLON, CO

PROJECT MANAGER Carla M.

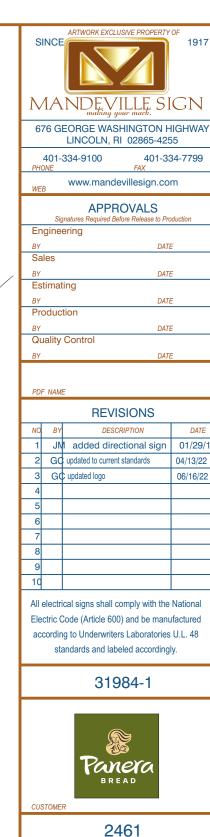
WD 01/23/19
ARTIST DATE







CLEARANCE BAR SIGN 1½" = 1'-0"



Electric Code (Article 600) and be manufactured according to Underwriters Laboratories U.L. 48 standards and labeled accordingly.

401-334-7799

DATE

DATE

DATE

DATE

04/13/22

06/16/22

31984-1

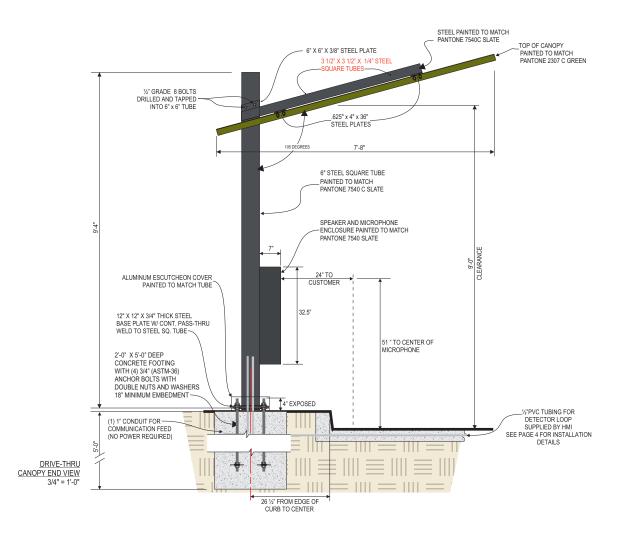


STORE NUMBER

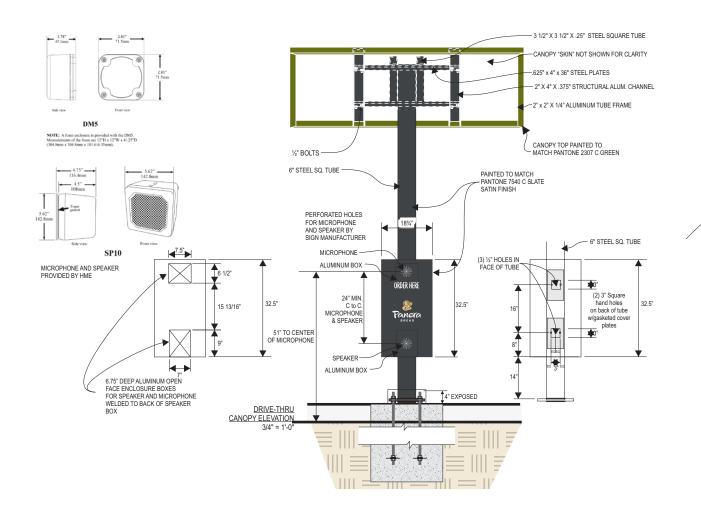
DILLON, CO

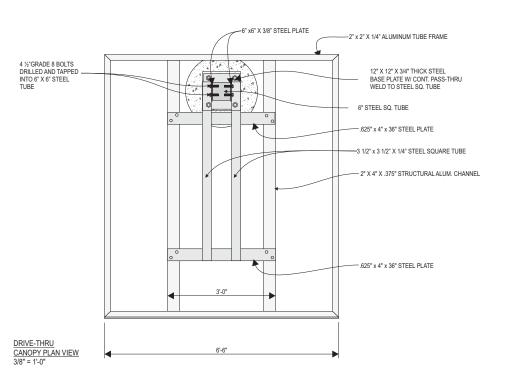
PROJECT MANAGER Carla M.

WD 01/23/19
ARTIST DATE











676 GEORGE WASHINGTON HIGHWAY LINCOLN, RI 02865-4255

401-334-9100 401-334-7799

www.mandevillesign.com

APPROVALS
Signatures Required Before Release to Production Engineering

DATE

DATE

Sales

Estimating DATE

DATE Quality Control

PDF NAME

Production

REVISIONS DESCRIPTION JNI added directional sign 01/29/1

2 GC updated to current standards 04/13/22 3 GC updated logo 06/16/22

10

All electrical signs shall comply with the National Electric Code (Article 600) and be manufactured according to Underwriters Laboratories U.L. 48 standards and labeled accordingly.

31984-1



CUSTOMER

STORE NUMBER

DILLON, CO

2461

Carla M.

PROJECT MANAGER

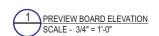
WD 01/23/19
ARTIST DATE

Static digital board and preview board

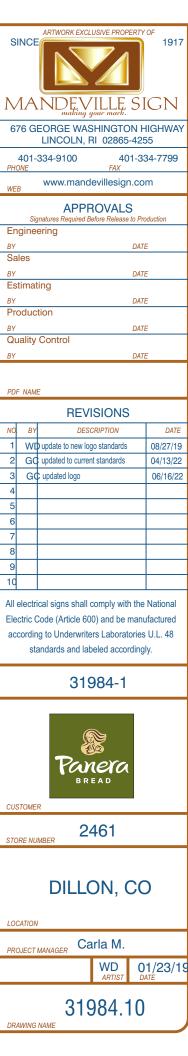


DT004.A1

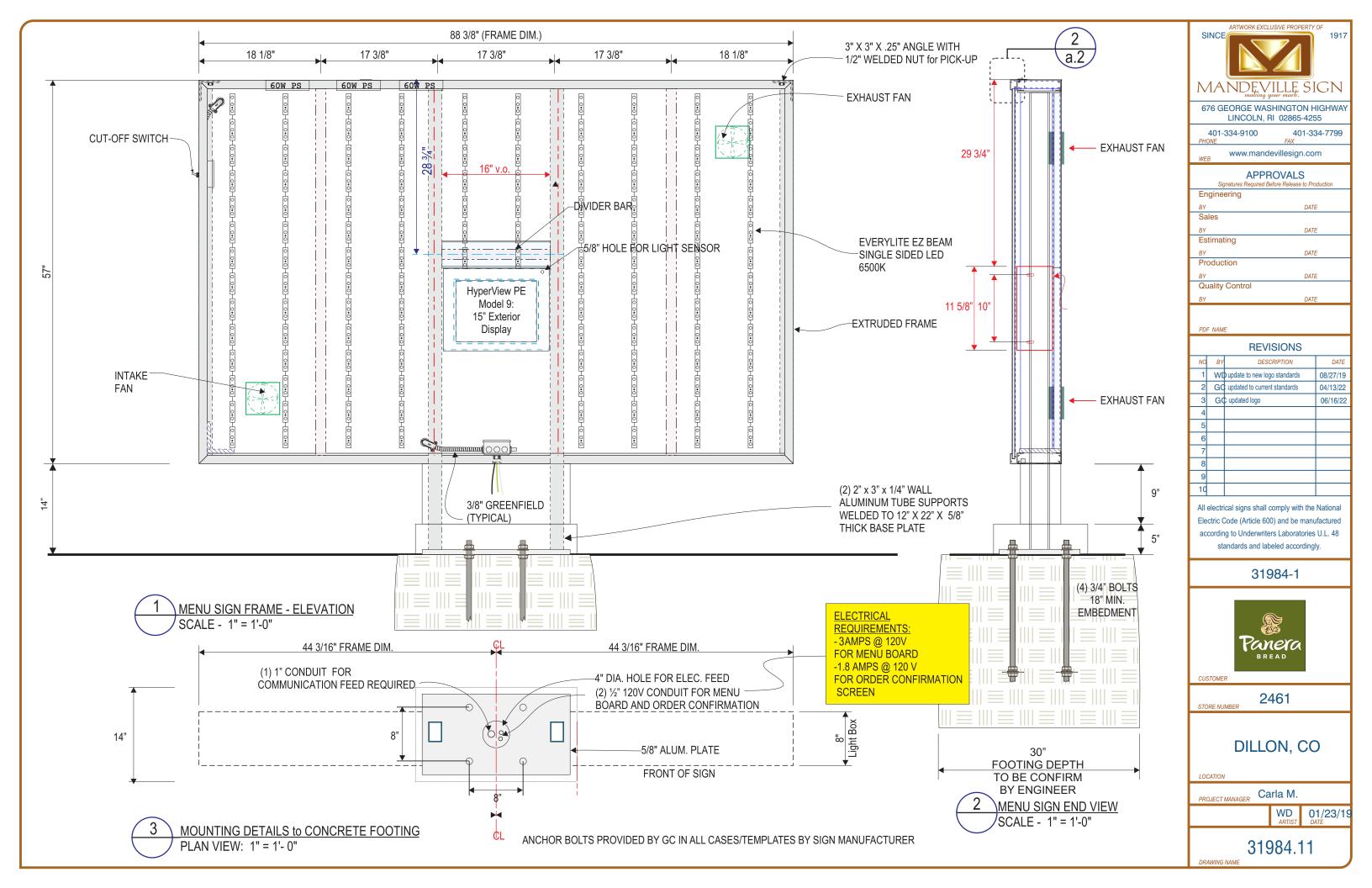


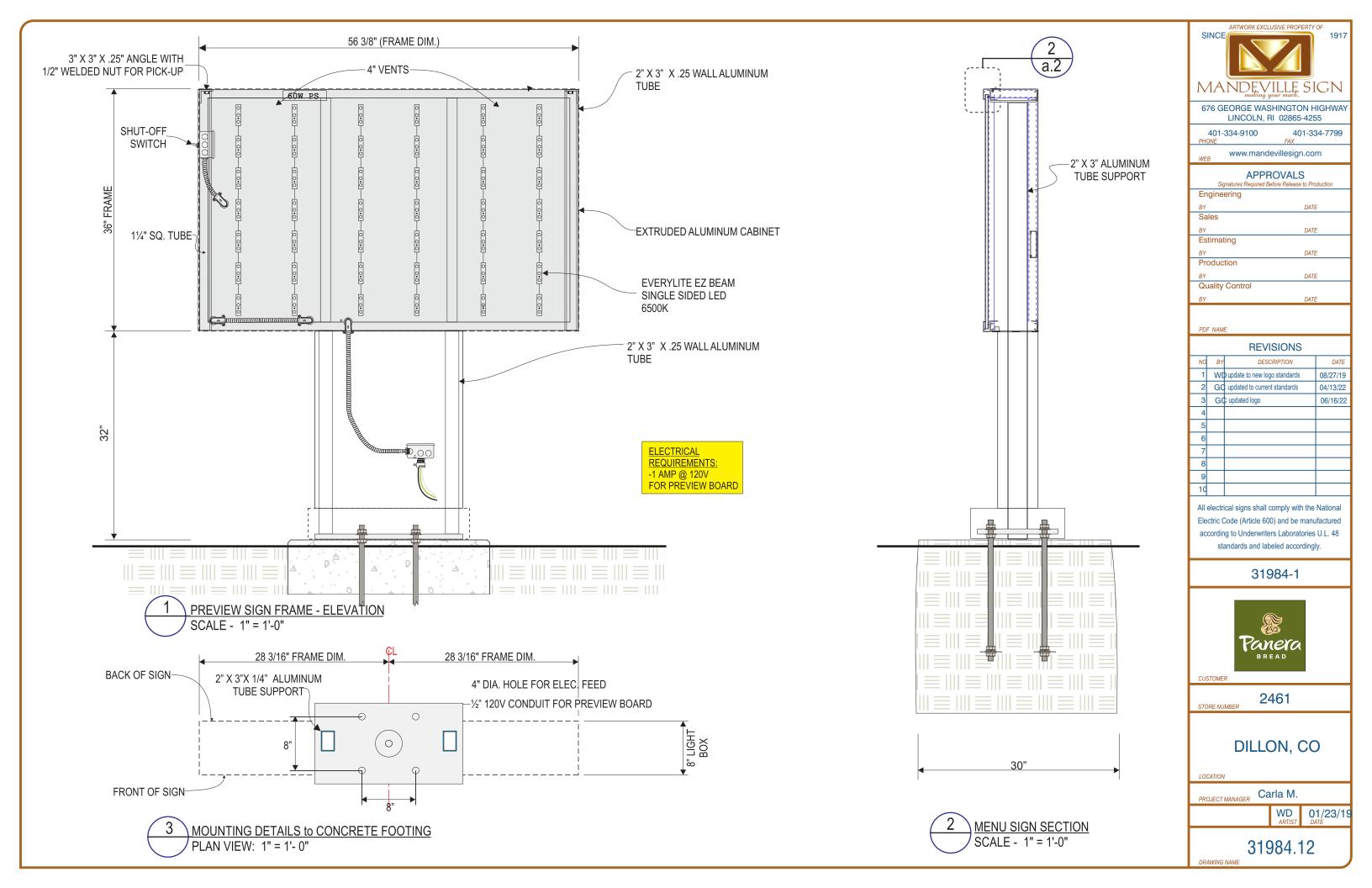


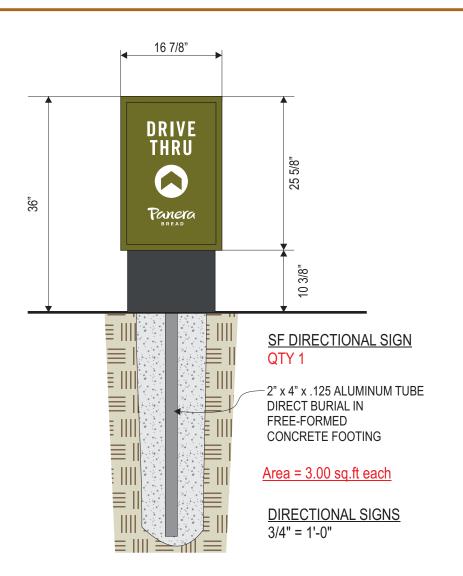
DT005.A1

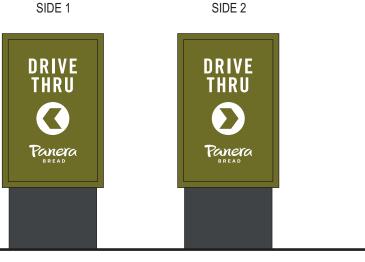


10

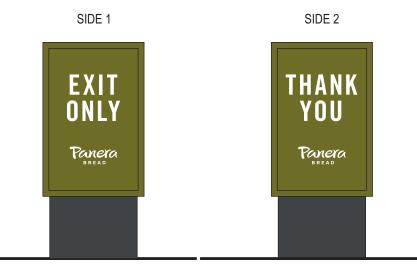








DF DIRECTIONAL SIGN QTY 1





PDF NAME

		REVISIONS	
N	O. BY	DESCRIPTION	DATE
-	1 JN	added directional sign	01/29/
2	2 WI	rev. to illuminated	04/22/
3	3 WE	corp. logo updates	08/27/
4	4 GC	updated to current standards	04/13/22
Ę	GC	new directional signs	06/16/22
6	GC	REVISED TO ILLUMINATED	08/31/22
7	7		
8	3		
9	9		
1	d		

All electrical signs shall comply with the National Electric Code (Article 600) and be manufactured according to Underwriters Laboratories U.L. 48 standards and labeled accordingly.

31984-1



CUSTOMER

STORE NUMBER

2461

DILLON, CO

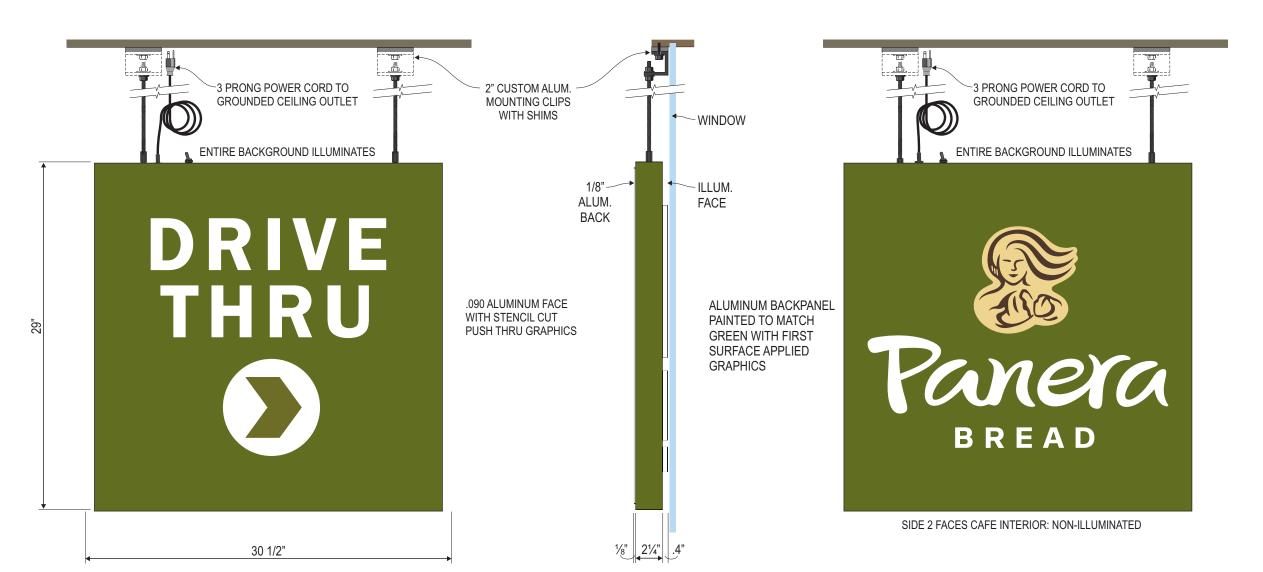
PROJECT MANAGER Carla M.

WD 01/23/19
ARTIST DATE

31984.13

DRAWING NAME





SW103.A1

(1) 29" X 29" X 2 7/8" DEEP D/F INTERIOR ILLUMINATED HANGING WINDOW SIGN.

WINDOW SIGN: 11/2" = 1'- 0"

- FACE IS ILLUMINATED AND BACK IS REMOVABLE AND OPAQUE.
- 60 WATT SELF CONTAINED POWER SUPPLY.
- SWITCH AND 6'-7" 3 PRONG POWER CORD OUT TOP.
- SUPPLY (2) 6' LENGTHS OF 1/4-20 BLACK OXIDE THREADED ROD AND (2) ALUMINUM PAINTED ANGLE CLIPS FOR INSTALLATION. FACE SPECS:

6.14 SQ.FT.

- .125 Aluminum with stencil cut push thru copy. Face painted to match Pantone 2307 C $\,$

-DRIVE THRU with ARROW be backed up with white diffuser vinyl second surface

BACK SPECS:

- 1/8" Thick Aluminum Back.
- Secure to the Frame with 8-32 x 1/2" Long Flat Head Brass Sheet Metal Screws.
- Paint Back Side of Aluminum Back ZAP White.
- Paint Face and Edge of Pantone 2307 C
- 1st Surface Digitally Printed Vinyl Graphics with Satin Overlaminate, All Cut with Background Removed. FRAME SPECS:
- 2 1/4" x 1 1/4", Finished OD, x 1/8" Brakeformed Aluminum Channel Frame.
- Install Toggle Switch to Right of Cord Grip 1 1/2"+-.
- PRINCIPAL PL-QPLOP2PD2 PODS 7000K LEDS on the Inside of the End and Bottom Fillers Only on 3"+- Centers.
- (1) 60 Watt Class 2 Power Supply mounted to Aluminum Plate w/ (2) 6-32 x 1/2" Welded Studs. Plate is Spot Welded into the Top Channel.
- 120 VAC / .1 Amp.
- $\hbox{-} Continuous Brake Formed .040 White Aluminum Raceway Cover secured \ to the Back Flange with Flat Head Screws.$
- Paint the Outside MP29527 Midsummer Night per Formula, Satin Finish.

PANERA GREEN
PANTONE 2307 C
C32 M2 Y100 K61
R104 G111 B18
HEX #686F12

PANTONE 476 CP CMYK: 30 / 71 / 75 / 81 RGB: 84 / 60 / 46 HEX: 543C2E

TRANSLUCENT

SUN DAPPLE
PANTONE 7403 C
C5 M15 Y55 K0
R238 G212 B132
HEX #EED484



All electrical signs shall comply with the National Electric Code (Article 600) and be manufactured according to Underwriters Laboratories U.L. 48 standards and labeled accordingly.

31984-1



CUSTOMER

STORE NUMBER 2461

DILLON, CO

LOCATIO

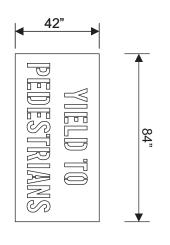
PROJECT MANAGER Carla M.

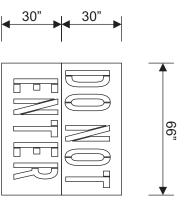
WD 01/23/19

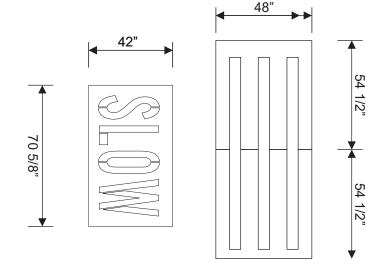
SI DAIE

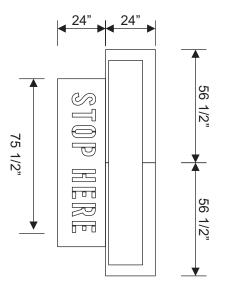
31984.14

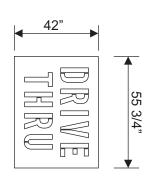
AWING NAME

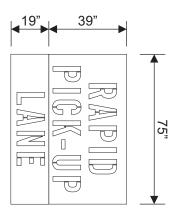


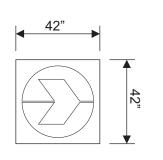


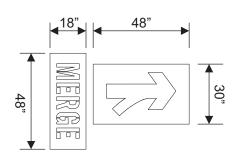












676 GEORGE WASHINGTON HIGHWAY LINCOLN, RI 02865-4255

401-334-9100

www.mandevillesign.com

APPROVALS
Signatures Required Before Release to Production Engineering Sales

DATE

DATE

Quality Control

Production

		REVISIONS	
NO	. BY	DESCRIPTION	DATE
1	WE	update to new logo standards	08/27/19
2	GC	updated to current standards	04/13/22
3	GC	added stencil set	06/16/22
4			
5			
6			
7			
8			
9			
10			

All electrical signs shall comply with the National Electric Code (Article 600) and be manufactured according to Underwriters Laboratories U.L. 48 standards and labeled accordingly.

31984-1



STORE NUMBER

DILLON, CO

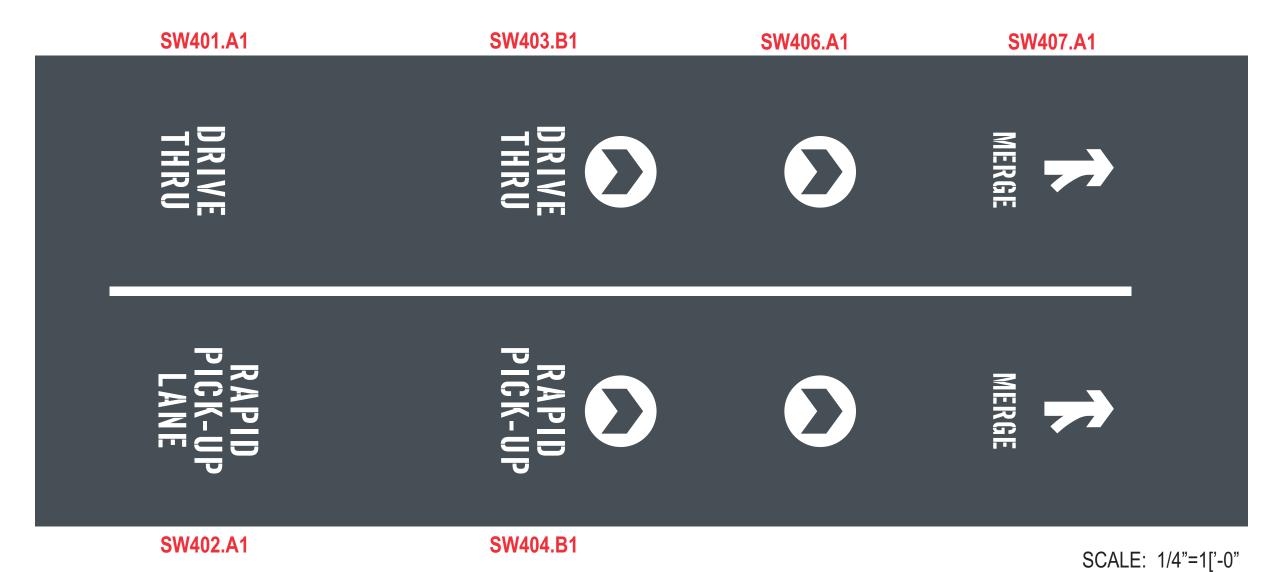
2461

PROJECT MANAGER Carla M.

WD 01/23/19
ARTIST DATE

31984.15

SCALE: 1/4"=1'-0"

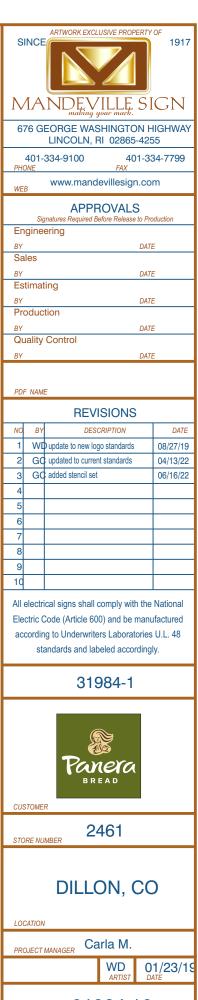


DRIVE THRU LANES (PAVEMENT)

ALL COPY TO BE PAINTED WHITE

Arrows can be rotated for left and right options

Graphics meant for Panera Drive-Thru/ RPU lanes only. Not to be used for General Site markings



31984.16

ALA/INIO NIANAE



DRIVE THRU LANES (PAVEMENT)

PANERA GREEN
PANTONE 2307 C
C32 M2 Y100 K61
R104 G111 B18

PANTONE 2 C32 M2 Y R104 G11 HEX #686F

SCALE: 1/4"=1['-0"

BARS TO BE PAINTED TO MATCH PANTONE 2307C

ALL OTHER COPY TO BE PAINTED WHITE

Arrows can be rotated for left and right options

Graphics meant for Panera Drive-Thru/ RPU lanes only. Not to be used for General Site markings

